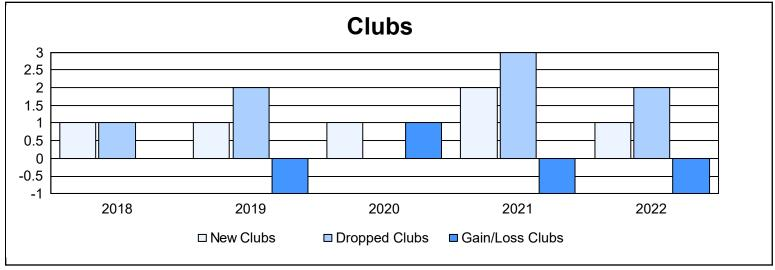
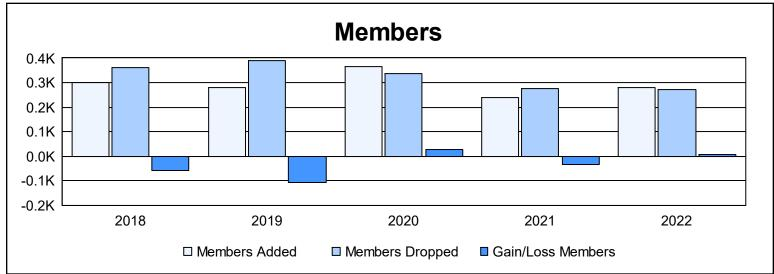
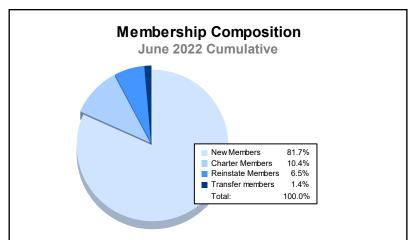
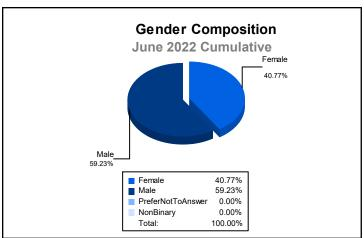
District 354 H As of June 2022 Cumulative

Year	New Clubs	Dropped Clubs	Gain/ Loss Clubs	New Members	Charter Members	Reinstate Members	Transfer Members	Total Member Added	Total Members Dropped	Gain/ Loss Members
2017-2018	1	1	0	261	30	11	0	302	362	-60
2018-2019	1	2	-1	226	29	23	2	280	388	-108
2019-2020	1	0	1	266	56	40	2	364	338	26
2020-2021	2	3	-1	167	62	10	2	241	275	-34
2021-2022	1	2	-1	227	29	18	4	278	271	7
Average	1	2	0	229	41	20	2	293	327	-34









MBR0065 Page 2 of 2 9/12/2022 2:34:57PM